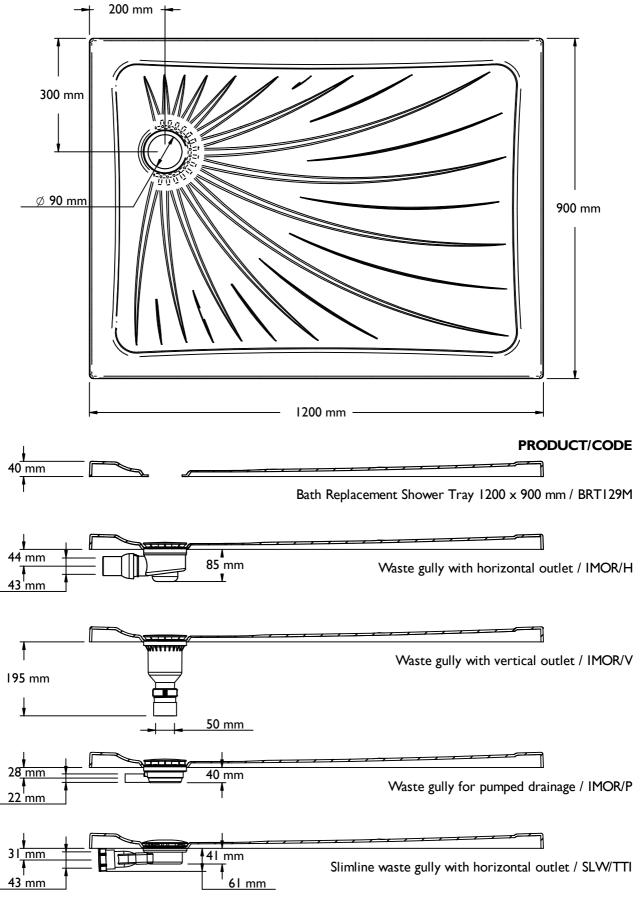


Bath Replacement Shower Tray Datasheet

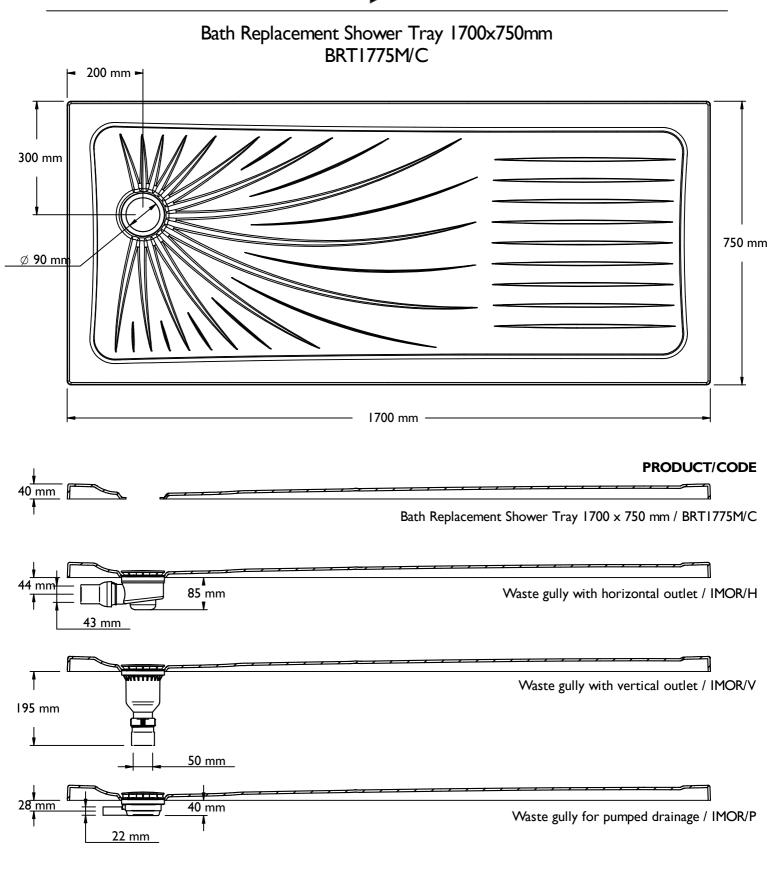
Technical Data				
Tray height	All 40mm in height			
Handing	Universal (not handed)			
Waste outlet position	Multiple positions (see drawings)			
Trap Size	90mm aperture in tray			
Waste options	Shower tray can accept either gravity or pumped waste by selecting the correct trap or pump kit (pump kits available seperately)			
Sizes available	1200mm x 900mm, 1700mm x 750mm, 1700mm x 850mm			
Cut to length version BRT1775M/C (1700 x 750mm), BRT1785M/C (1700x 850mm)	Can be cut to length to suit wall to wall measurement. When cut to length the end caps (BRTM/EC75, BRTM/EC85) are required. Minimum achievable length of tray (including 135mm end cap) is 1220mm. Minimum cut length of tray is 1085mm.			
Construction	Multi layer GRP with durable polyester gelcoat upper surface			
Installation	We recommend bedding the tray on either tile adhesive or expanding foam to offer additional support to the shower tray base			
Standards	CE marked to EN 14527 Slip resistance to category B DIN 51097			
Supplied with	IMOR/H 90mm (43mm horizontal outlet) waste trap (50mm water seal), flexible waterproof self-adhesive tiling upstand (US12350)			
Available accessories	Access ramp kit RDRKIT200 (access ramp RDR200, right and left ramp end caps RDRERH, RDRELH), ramp corner section RDRCS, shower tray end caps (BRTM/EC75, BRTM/EC85)			
Waste trap options available from Impey	Shower tray can accept either gravity or pumped waste by selecting the correct trap or pump kit (pump kits available seperately)			
Flow rates (L/min, approx., measured using IMOR/H waste trap)	BRT129M BRT1775M/C	36.5 36.0		
o	BRT1785M/C	36.0		
	BRT129M	15.0		
Weight (kg, approx.)	BRT1775M/C	20.0		
	BRT1785M/C	20.5		

impey

Bath Replacement Shower Tray 1200x900mm BRT129M



impey



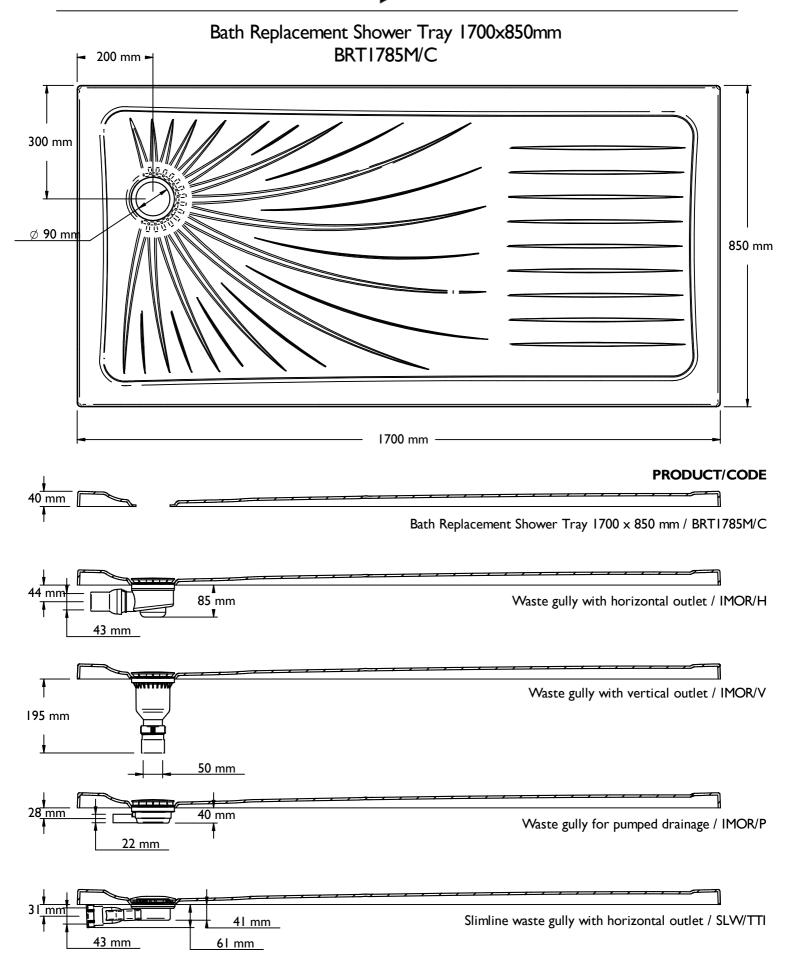
41 mm

61 mm

43 mm

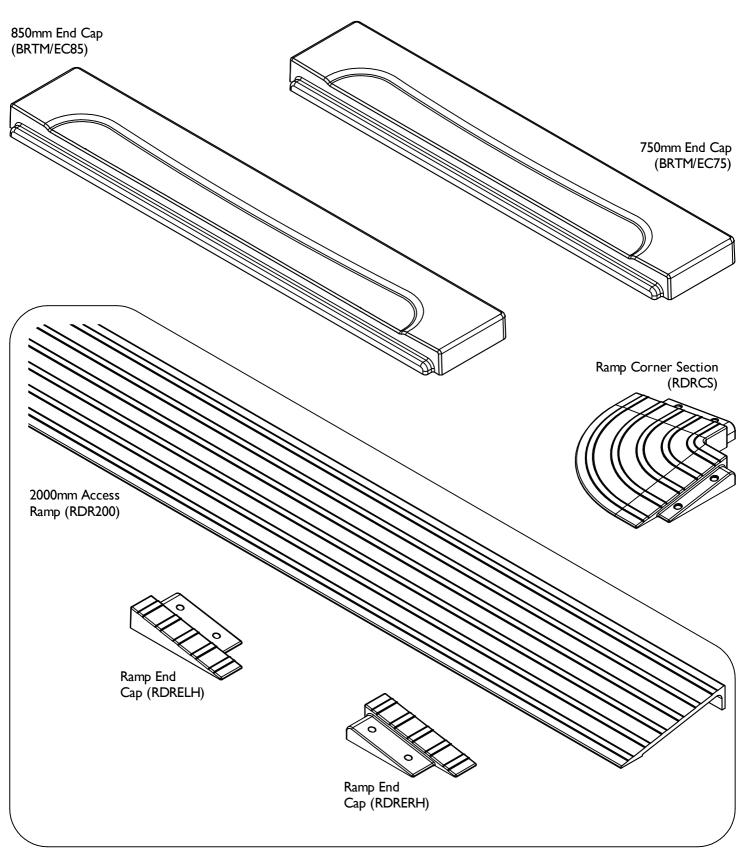
Slimline waste gully with horizontal outlet / SLW/TTI

impey





Bath Replacement Shower Tray Accessories



2000mm Access Ramp Kit (RDRKIT200)



Declaration of Performance

We:

Impey Showers Limited, Conquest Business Park, Ilton, Somerset TA19 9EA

Declare that:

CEST003 Bath Replacement Shower Trays

In accordance with the following:

- Mandate M/110²
- EU Construction products Directive (89/106/EEC)

Fully conform to the scope and relevant characteristics from Annex ZA from the following standard:

BS EN 14527:2006+A1:2010 Shower trays for domestic purposes

Table ZA.1 – Scope and relevant clauses:

Construction Product: Intended Use:		Shower trays as covered by scope of this standard Personal hygiene	
Essential Characteristics	Requirement clauses in this European Standard	Mandated levels and/or classes	Notes
Cleanability	4.2	None	Pass
Durability	4.4	None	Pass

Table ZA.2 – System of attestation of conformity:

Product	Intended Use	, , , , ,	Attestation of conformity system	
Shower Tray	Personal hygiene	-	4	
System 4: See Directive 89/106/EEc (CPD), Annex III.2(ii), third possibility				

Table ZA.3 – Assignment of evaluation of conformity tasks:

0			,
Та	sks	Content of tasks	Evaluation of conformity clauses to apply
Task for the manufacturer	Initial type testing	All relevant characteristics of Table ZA.1	7.3
	Factory production control	Parameters related to all relevant characteristics of Table ZA.1	7.2

I hereby declare that our shower trays have been tested and fully conform to the scope and relevant characteristics of BS EN 14527:2006+A1:2010 to meet the requirements of mandate $M/110^2$ and the EU Construction Products Directive (89/106/EEC).

Signed by:

Date: 26/06/13

R Jarvis (New Product Director)

 $C \in$